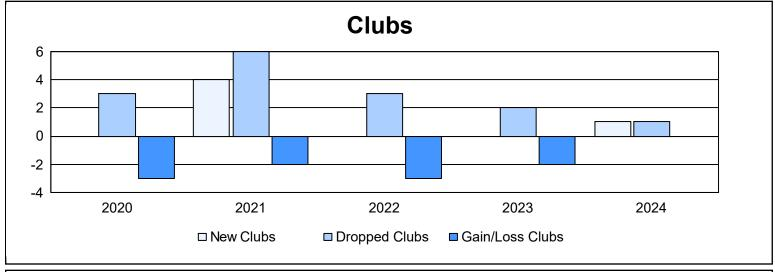
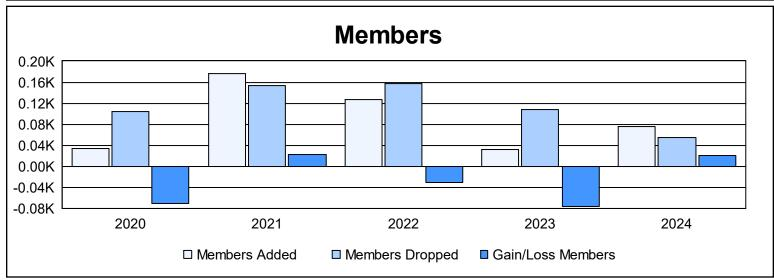
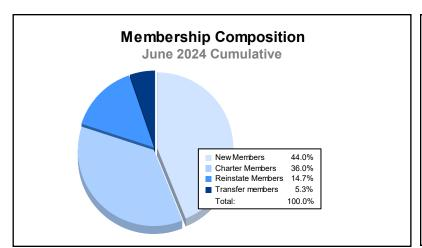
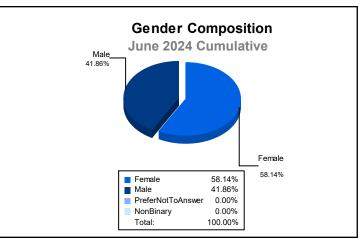
District F 3 As of June 2024 Cumulative

Year	New Clubs	Dropped Clubs	Gain/ Loss Clubs	New Members	Charter Members	Reinstate Members	Transfer Members	Total Member Added	Total Members Dropped	Gain/ Loss Members
2019-2020	0	3	-3	25	0	8	0	33	104	-71
2020-2021	4	6	-2	56	87	29	5	177	154	23
2021-2022	0	3	-3	67	3	54	2	126	157	-31
2022-2023	0	2	-2	24	1	1	5	31	107	-76
2023-2024	1	1	0	33	27	11	4	75	55	20
Average	1	3	-2	41	24	21	3	88	115	-27









MBR0065 Page 2 of 2 8/14/2024 5:23:32PM